

### Overview of Developmental Indicators for the Assessment of Learning (DIAL-4)

Gloria Maccow, Ph.D.
Assessment Training Consultant

ALWAYS LEARNING

PEARSON

#### **Objectives**

- Provide an overview of the DIAL-4.
- Provide examples of the DIAL-4 components and items.
- Describe uses of DIAL-4 data.

2 | Copyright © 2011. All rights reserved

**PEARSON** 



Use This Assessment to Determine the Strengths and Needs of Children Ages 2:6 Through 5:11.



ALWAYS LEARNING

PEARSON

#### What is DIAL-4?

Individually administered developmental screening test designed to identify young children in need of further diagnostic assessment

- Appropriate for children ages 2:6 through 5:11
- Administration Time 30 to 45 minutes
- English and Spanish versions

4 | Copyright © 2011. All rights reserved

PEARSON

#### **DIAL-4: Areas of Focus**

Screens in five areas in both the English and Spanish versions

- Motor
- Concepts

Performance-based measures

- Language
- Self-Help Development
- Social–Emotional Development

Ratings based on teacher/caregiver observation

5 | Copyright © 2011. All rights reserved

PEARSON

#### **DIAL-4 Kit**



6 | Copyright © 2011. All rights reserved

PEARSON

#### **DIAL-4: Psychosocial Behaviors**

Each performance area provides a rating scale of psychosocial behaviors that must be observed during the screening to help determine if the child needs further assessment in that domain.

#### Parent Questionnaire



Self-Help Development Social-Emotional Development

[Overall Development]

**PEARSON** 

#### **Teacher Questionnaire**



<u>Optional</u>

Self-Help Development Social-Emotional Development [Overall Development]




#### Speed DIAL-4

The Speed DIAL-4 contains a subset of items from the DIAL-4 test that can be administered in approximately 20 minutes.

11 | Copyright © 2011. All rights reserved

**PEARSON** 









#### **Motor Area Items**

- 1. Throwing
- 2. Stand, Hop, and Skip

Standing on One Leg, Hopping, Skipping

3. Building

Tall Tower, Bridge, Pyramid

4. Thumbs and Fingers

Wiggling Thumbs, Twiddling Thumbs, Touching Fingers to Thumbs

5. Cutting

Straight Line, Curved Line, Dinosaur

- 6. Copying
- 7. Writing Name

Behavioral Observations and Intelligibility

16 | Copyright @ 2011. All rights reserve

DEADSO

**PEARSON** 

## Concepts Area

#### **Concepts Area Items**

- 1. Body Parts
- 2. Colors
- 3. Rapid Object Naming
- Object Identification, Rapid Naming
- 4. Rote Counting

Counting Forward, Counting Backward, Number Identification

5. Meaningful Counting

Counting Blocks, Number Relationships

- 6. Concepts
- 7. Shapes

Identifying Shapes, Sorting by Shape, Sorting by Color and Size

Behavioral Observations and Intelligibility

18 | Copyright © 2011. All rights reserved

PEARSO



#### Language Area Items

- 1. Personal Information
- 2. Articulation
- 3. Objects and Actions

Objects and Actions (Expressive), Objects and Actions (Receptive)

4. Letters and Sounds

Alphabet Song, Letter Naming, Letter-Sound Correspondence

- 5. Rhyming (English only) and I Spy
- 6. Problem Solving

Behavioral Observations and Intelligibility

20 | Copyright © 2011. All rights reserve

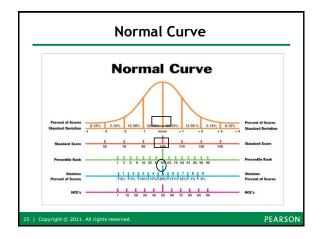
**PEARSON** 


# Stations Approach to Testing A Unique Feature of the DIAL-4 Figure 3.2 Stations approach floor plan Figure 3.2 Stations approach floor plan On Countries On Countries

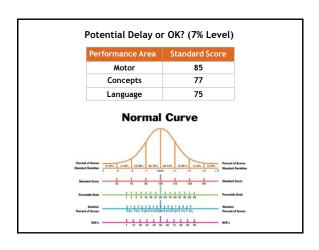


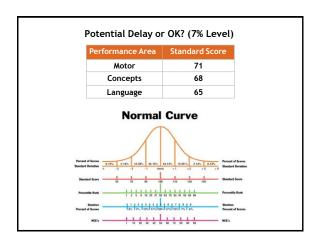



	Selec	cting a Cutoff				
	Percent (%)	Standard Deviation (SD) below the mean				
	16	1				
	10	1.3				
	7	1.5				
	5	1.7				
	2	2				
			-			
24   Copy	24   Copyright © 2011. All rights reserved.					













DIAL		_		
The Assissment of La Customer \$ 1-800-627-72 1-866-335-841	Service (71 (USA)	_		
Webinar-Specifi Gloria Macc	ow, Ph.D.			
gloria.maccow@p <b>www.psych</b> o				
ALWAYS LEARNING	PEARSON	N		